CBX Series Industrial Connection Boxes

Highlights

CBX Series are industrial connection boxes designed to speed up installation, configuration and maintenance tasks of Datalogic Automation's 1D/2D code readers. The complete range of optional modules provides connectivity to the most common fieldbus systems while extending communication capabilities.

COST EFFECTIVE

CBX Series features an extremely low cost of ownership by reducing installation time, and, in case of replacement, minimizing system downtime. CBX Series is the standard connectivity solution for Datalogic Automation product offer.

• EASE OF INSTALLATION

Installation is simplified thanks to accessible through-holes for mounting screws with closed box. Optional adapters are available for fast fixing to Bosch profiles and DIN rail mounting.

• EASE OF WIRING

Pinout standardization simplifies wiring to the appropriate terminal block. In addition, the accessible spring clamps allow easy cabling operation.

• EASE OF MAINTENANCE

Fast access to service interface allows comfortable analysis and sw parameters optimization alongside with standard reading operation. When quick and reliable replacement is needed, CBX Series takes advantage of the optional Backup module. This memory unit simplifies Backup and Restore procedures while granting secure and rapid replacement.

• INDUSTRIAL STRENGTH

CBX Series features IP65 (NEMA 4) protection class and an operating temperature up to +50°C (+122 °F).



Features

- Standard connectivity solution for Datalogic Automation complete offer
- Extreme low cost of ownership
- IP65 (NEMA 4) rated industrial design
- Flexible mounting and simplified wiring to speed up the installation
- Reliable Backup and Restore feature to minimize plant downtime
- Comfortable connectivity to Ethernet, Profibus and DeviceNet network with open architecture for extensions
- Multilanguage Display for easy monitoring and trobleshooting
- Visible Power and I/O indicators and convenient Power on/off switch

- Time saving through comprehensible networking with the periphery
- Time saving through Ease-of-use and fast installation
- Code reader diagnosis and monitoring through display
- · Rapid and simple troubleshooting

Applications

- Manufacturing
- Shop Floor
- Warehousing

www.automation.datalogic.com

CBX Series

Specifications

		Models	
		WIOGCI3	
Art.No.	Description		
93A301067	CBX100 CONNECTION BOX COMPACT		
93A301068	CBX500 CONNECTION BOX MODULAR		
		Accessories	
Art.No.	Description		
93ACC1808	BM100 BACKUP MODULE	CBX100 CBX500	
93ACC1809	BM150 DISPLAY MODULE	CBX500	
93ACC1810	BM300 PROFIBUS MODULE	CBX500	Bac
93ACC1811	BM310 PROFIBUS IP65 MODULE	CBX500	Dau
93ACC1812	BM500 ETHERNET MODULE	CBX500	
93ACC1813	BM510 ETHERNET IP65 MODULE	CBX500	
93ACC1840	BM520 ETHERNET IP54 MODULE	CBX500	
93ACC1814	BM400 DEVICENET IP65 MODULE	CBX500	
93ACC1821	BA100 DIN RAIL ADAPTERS	CBX100 CBX500	
93ACC1822 93ACC1827	BA200 BOSCH ADAPTERS	CBX100 CBX500 CBX100 CBX500	
954001027	ADP-FF1 GENDER CHANGER 25P F/F (5PCS)	CBX100 CBX500	
	т	echnical Data	
	10		
		oonniour Dutu	
Dimensions (L x W x H):	CBX100 128 x 137 x 62 mm		
	CBX500 192 x 180 x 71 mm		
Dimensions (L x W x H): Weight:	CBX500 192 x 180 x 71 mm CBX100 360g - (12.70 oz)		
Weight:	CBX500 192 x 180 x 71 mm CBX100 360g - (12.70 oz) CBX500 700g - (24.71 oz)		
Weight: Power Supply:	CBX500 192 x 180 x 71 mm CBX100 360g - (12.70 oz) CBX500 700g - (24.71 oz) 10 to 30 Vdc		Field
Weight: Power Supply: Power Consumption:	CBX500 192 x 180 x 71 mm CBX100 360g - (12.70 oz) CBX500 700g - (24.71 oz) 10 to 30 Vdc Max 2.5 W (CBX100 & CBX500)		Field
Weight: Power Supply: Power Consumption: Protection Class:	CBX500 192 x 180 x 71 mm CBX100 360g - (12.70 oz) CBX500 700g - (24.71 oz) 10 to 30 Vdc Max 2.5 W (CBX100 & CBX500) IP65		Field
Weight: Power Supply: Power Consumption:	CBX500 192 x 180 x 71 mm CBX100 360g - (12.70 oz) CBX500 700g - (24.71 oz) 10 to 30 Vdc Max 2.5 W (CBX100 & CBX500) IP65 EN 60068-2-27 30G; 11ms		Field
Weight: Power Supply: Power Consumption: Protection Class: Shock Resistance:	CBX500 192 x 180 x 71 mm CBX100 360g - (12.70 oz) CBX500 700g - (24.71 oz) 10 to 30 Vdc Max 2.5 W (CBX100 & CBX500) IP65 EN 60068-2-27 30G; 11ms 3 shocks on each axis		Field
Weight: Power Supply: Power Consumption: Protection Class:	CBX500 192 x 180 x 71 mm CBX100 360g - (12.70 oz) CBX500 700g - (24.71 oz) 10 to 30 Vdc Max 2.5 W (CBX100 & CBX500) IP65 EN 60068-2-27 30G; 11ms 3 shocks on each axis EN 60068-2-6 1.5mm; 10 TO 55 Hz;		Field
Weight: Power Supply: Power Consumption: Protection Class: Shock Resistance: Vibration Resistance:	CBX500 192 x 180 x 71 mm CBX100 360g - (12.70 oz) CBX500 700g - (24.71 oz) 10 to 30 Vdc Max 2.5 W (CBX100 & CBX500) IP65 EN 60068-2-27 30G; 11ms 3 shocks on each axis EN 60068-2-6 1.5mm; 10 TO 55 Hz; 2 hours on each axis		Field
Weight: Power Supply: Power Consumption: Protection Class: Shock Resistance:	CBX500 192 x 180 x 71 mm CBX100 360g - (12.70 oz) CBX500 700g - (24.71 oz) 10 to 30 Vdc Max 2.5 W (CBX100 & CBX500) IP65 EN 60068-2-27 30G; 11ms 3 shocks on each axis EN 60068-2-6 1.5mm; 10 TO 55 Hz;		Field
Weight: Power Supply: Power Consumption: Protection Class: Shock Resistance: Vibration Resistance: Operating Temperature:	CBX500 192 x 180 x 71 mm CBX100 360g - (12.70 oz) CBX500 700g - (24.71 oz) 10 to 30 Vdc Max 2.5 W (CBX100 & CBX500) IP65 EN 60068-2-27 30G; 11ms 3 shocks on each axis EN 60068-2-6 1.5mm; 10 TO 55 Hz; 2 hours on each axis -10 to 50° C (14 to 122° F)		Field
Weight: Power Supply: Power Consumption: Protection Class: Shock Resistance: Vibration Resistance: Operating Temperature: Humidity: Storage Temperature: Display & Keypad:	CBX500 192 x 180 x 71 mm CBX100 360g - (12.70 oz) CBX500 700g - (24.71 oz) 10 to 30 Vdc Max 2.5 W (CBX100 & CBX500) IP65 EN 60068-2-27 30G; 11ms 3 shocks on each axis EN 60068-2-6 1.5mm; 10 TO 55 Hz; 2 hours on each axis -10 to 50° C (14 to 122° F) 90% non condensing -20 to 70° C (-4 to 158° F) 20 x 4 characters & 3 keys		Field
Weight: Power Supply: Power Consumption: Protection Class: Shock Resistance: Vibration Resistance: Operating Temperature: Humidity: Storage Temperature: Display & Keypad: Diagnostic Leds:	CBX500 192 x 180 x 71 mm CBX100 360g - (12.70 oz) CBX500 700g - (24.71 oz) 10 to 30 Vdc Max 2.5 W (CBX100 & CBX500) IP65 EN 60068-2-27 30G; 11ms 3 shocks on each axis EN 60068-2-6 1.5mm; 10 TO 55 Hz; 2 hours on each axis -10 to 50° C (14 to 122° F) 90% non condensing -20 to 70° C (-4 to 158° F) 20 x 4 characters & 3 keys Power Supply, Ext. Trigger, IN2, OUT1, OUT2		Field
Weight: Power Supply: Power Consumption: Protection Class: Shock Resistance: Vibration Resistance: Operating Temperature: Humidity: Storage Temperature: Disgnay & Keypad: Diagnostic Leds: Communication Protocol:	CBX500 192 x 180 x 71 mm CBX100 360g - (12.70 oz) CBX500 700g - (24.71 oz) 10 to 30 Vdc Max 2.5 W (CBX100 & CBX500) IP65 EN 60068-2-27 30G; 11ms 3 shocks on each axis EN 60068-2-6 1.5mm; 10 TO 55 Hz; 2 hours on each axis -10 to 50° C (14 to 122° F) 90% non condensing -20 to 70° C (-4 to 158° F) 20 x 4 characters & 3 keys Power Supply, Ext. Trigger, IN2, OUT1, OUT2 Datalogic Application Driver (DAD Driver)		Field
Weight: Power Supply: Power Consumption: Protection Class: Shock Resistance: Vibration Resistance: Operating Temperature: Humidity: Storage Temperature: Display & Keypad: Diagnostic Leds: Communication Protocol: Handshaking:	CBX500 192 x 180 x 71 mm CBX100 360g - (12.70 oz) CBX500 700g - (24.71 oz) 10 to 30 Vdc Max 2.5 W (CBX100 & CBX500) IP65 EN 60068-2-27 30G; 11ms 3 shocks on each axis EN 60068-2-6 1.5mm; 10 TO 55 Hz; 2 hours on each axis -10 to 50° C (14 to 122° F) 90% non condensing -20 to 70° C (-4 to 158° F) 20 x 4 characters & 3 keys Power Supply, Ext. Trigger, IN2, OUT1, OUT2 Datalogic Application Driver (DAD Driver) Message fragmentation and flow control		Field
Weight: Power Supply: Power Consumption: Protection Class: Shock Resistance: Vibration Resistance: Vibration Resistance: Operating Temperature: Humidity: Storage Temperature: Display & Keypad: Diagnostic Leds: Communication Protocol: Handshaking: Address Setting:	CBX500 192 x 180 x 71 mm CBX100 360g - (12.70 oz) CBX500 700g - (24.71 oz) 10 to 30 Vdc Max 2.5 W (CBX100 & CBX500) IP65 EN 60068-2-27 30G; 11ms 3 shocks on each axis EN 60068-2-6 1.5mm; 10 TO 55 Hz; 2 hours on each axis -10 to 50° C (14 to 122° F) 90% non condensing -20 to 70° C (-4 to 158° F) 20 x 4 characters & 3 keys Power Supply, Ext. Trigger, IN2, OUT1, OUT2 Datalogic Application Driver (DAD Driver) Message fragmentation and flow control HW Switches, Genius TM		Field
Weight: Power Supply: Power Consumption: Protection Class: Shock Resistance: Vibration Resistance: Vibration Resistance: Operating Temperature: Humidity: Storage Temperature: Display & Keypad: Display & Keypad: Diagnostic Leds: Communication Protocol: Handshaking: Address Setting: Exchange Memory For I/O Data:	CBX500 192 x 180 x 71 mm CBX100 360g - (12.70 oz) CBX500 700g - (24.71 oz) 10 to 30 Vdc Max 2.5 W (CBX100 & CBX500) IP65 EN 60068-2-27 30G; 11ms 3 shocks on each axis EN 60068-2-6 1.5mm; 10 TO 55 Hz; 2 hours on each axis -10 to 50° C (14 to 122° F) 90% non condensing -20 to 70° C (4 to 158° F) 20 x 4 characters & 3 keys Power Supply, Ext. Trigger, IN2, OUT1, OUT2 Datalogic Application Driver (DAD Driver) Message fragmentation and flow control HW Switches, Genius™ Up to 128 bytes		Field
Weight: Power Supply: Power Consumption: Protection Class: Shock Resistance: Vibration Resistance: Vibration Resistance: Operating Temperature: Humidity: Storage Temperature: Display & Keypad: Diagnostic Leds: Communication Protocol: Handshaking: Address Setting:	CBX500 192 x 180 x 71 mm CBX100 360g - (12.70 oz) CBX500 700g - (24.71 oz) 10 to 30 Vdc Max 2.5 W (CBX100 & CBX500) IP65 EN 60068-2-27 30G; 11ms 3 shocks on each axis EN 60068-2-6 1.5mm; 10 TO 55 Hz; 2 hours on each axis -10 to 50° C (14 to 122° F) 90% non condensing -20 to 70° C (-4 to 158° F) 20 x 4 characters & 3 keys Power Supply, Ext. Trigger, IN2, OUT1, OUT2 Datalogic Application Driver (DAD Driver) Message fragmentation and flow control HW Switches, Genius TM		Field

Applications



Backup Module

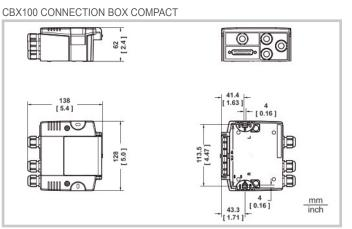


Fieldbus Module

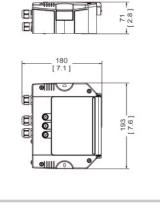


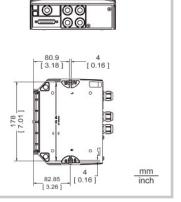
Display Module

Dimensions



CBX500 CONNECTION BOX MODULAR





Product and Company names and logos referenced may be either rademarks or registered trademarks of their respective companies. We reserve the right to make modifications and improvements.

For more information and software downloads see: www.automation.datalogic.com/CBXSERIES DATALOGIC AUTOMATION